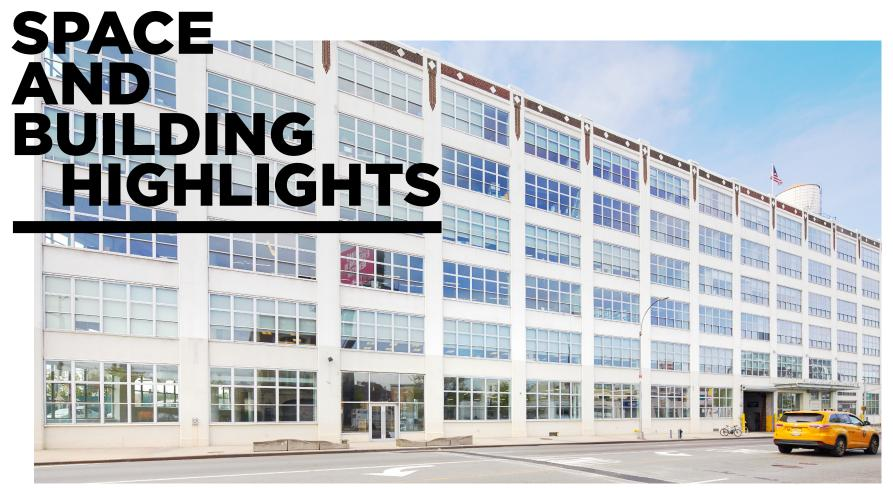
#### LONG ISLAND CITY, NYC



VIEW AVAILABILITIES HERE



Flexible Terms

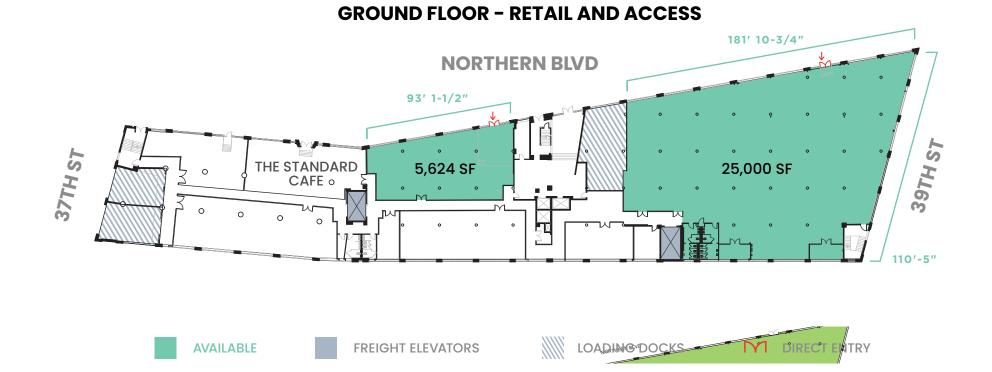
SMP BUILDING

- 1,000 to 25,000 RSF spaces available
- White-boxed and prebuilt spaces for offices, dressing rooms, hair and make-up rooms, wardrobe areas, prop storage, etc.
- Up to 14' Ceiling Heights

- Large column spacing
- Light filled windows
- Immediate access to 6 different subway lines (M, R, N, W) along with easy access to the LIRR and 12-minute connection to and from Midtown Manhattan
- Partnership with nearby parking lot and street parking available

- Ample power available about 10 watts per SF
- Floors loads exceeding 100 lbs. per RSF
- All major telecom providers available
- 2 loading docks with 2 truck bays in each
- 24-hour building and freight access

- Plentiful food and catering options
- Join several, high-profile production and support companies
- On-site complimentary amenity/catering space available for tenants



SMP BUILDING

03

## HIS-TORY

Located in Long Island City, the Standard Motor Products (SMP) Building combines spacious modern design and authentic industrial origins. Since 1919. this iconic building has been the outpost for makers, visionaries and industrial innovators who helped to shape this city and the world.

Originally home to the Karpen Furniture Factory, this historic lightfilled space is now a modern, multitenant commercial office building where creators and innovators still do their best work.

## TRANS-

SMP BUILDING

SMP is located along a prime stretch of Northern Boulevard. The East Side Access/Grand Central Madison project has created faster connections between Long Island City and Manhattan, serving 160,000 commuters per day.

SMP is connected to the best of New York City, at the convergence of LIC, Astoria, Sunnyside and Woodside. It's located close to six different subway lines (M, R, N, W) along with easy acess to the LIRR and 15-minute connections to and from Midtown Manhattan.

**5 minute walk** to local eateries serving fresh seafood and homemade arepas.

10 minutes by train to Roosevelt Island.

20 minutes by train to Grand Central.

25 minutes by train to Downtown Brooklyn.

Tenants moving to SMP may be eligible for REAP, CEP. and ECSP programs.

INCEN

TIVES

RE-

## TAIL Ground floor tenants contribute to the SMP building's unique atmosphere and amenities,

which include rotating art exhibits and a seasonal farmstand in the lobby.

## NEIGH-CULTURE

Located in Long Island City and on the cusp of Astoria's design district, SMP is brimming with new businesses as pioneering thinkers bring fresh perspectives and possibilities.


Neighbor to the future Innovation QNS that includes two acres of open space, 200,000 square feet of neighborhood serving shops, restaurants, and entertainment, and more than 3,000 residential units featuring new luxury.

With Cornell Tech's presence on Roosevelt Island, New York is emerging as a major technology hub. The nearby 12-acre campus houses approximately 2,000 full-time graduate students in computer science, business and entrepreneurship.





17



## CREATE HERE. NNECT EVERY-Ε. RI







L.I.C. MEETS ASTORIA'S DESIGN DISTRICT. A FOOD-CENTRIC HAVEN FOR CREATIVE MINDS EST. 1919



1.	PAPER FACTORY
2.	AREPAS CAFÉ
3.	ASTORIA SEAFOOD
4.	PSARI
5.	TACUBA
6.	MA'PLE THAI EATERY
7.	ASTORIA STUDIOS

ICONYC BREWERY
STARBUCKS
CAFÉ OLE
MAMA'S


**EMPANADAS** 

13. SNOWDONIA

12. MAR'S

- 15. MEI 16. OLI
- 14. EL MERO
- 15. MENU COFFEE BAR
  - 16. OLIVER'S ASTORIA
  - 17. ASTORIA BIER &
  - CHEESE
  - 18. BEIJA FLOR
  - 19. PIG BEACH BBQ
- PLACES OF INTEREST
  - 20. MUSEUM OF THE MOVING IMAGE 21. UA KAUFMAN ASTORIA CINEMA 22. MELROSE BALLROOM 23. FLUX FACTORY 24. CROSSFIT UNLEASHED GYM

EST. 1919



Whether you're opening a showroom, event space, gallery, restaurant, or retail shop, SMP's three ground floor retail spaces present 25,000 RSF of pure opportunity.

SMP BUILDING

Stand out with exterior branding and exposure to a high-traffic street, plus 14' ceilings and wide open spaces big enough for your boldest ideas.







Select from pre-built office suites with abundant light, ample space and the pure potential to become anything you need them to be.

- 12'4''-14' ceilings

SMP BUILDING

- Expansive 8'6" x 18'6" windows
- Modern office suites spanning 6 upper floors
- Two sets of men's and women's' restrooms per floor
- Self-controlled heating and AC
- Energy efficient design

A blank canvas for creative revolutionaries, whether you're a fashion disruptor or genius inventor, culinary wizard or financial guru, industry titan or startup hero.





# 37-18 NORTHERN BLVD

### CONTACT

Andrew Ackerman aackerman@rxr.com 212.444.3821

Walter Rooney wrooney@rxr.com 212.715.6122

Heidi Steinegger hsteinegger@rxr.com 212.444.3792

37-18 Northern Boulevard, Long Island City, NY 11101

smpbuilding.com

09